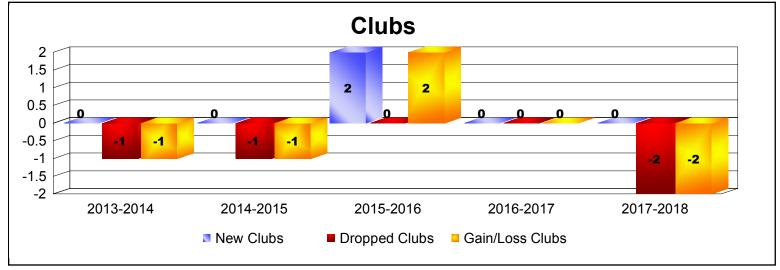
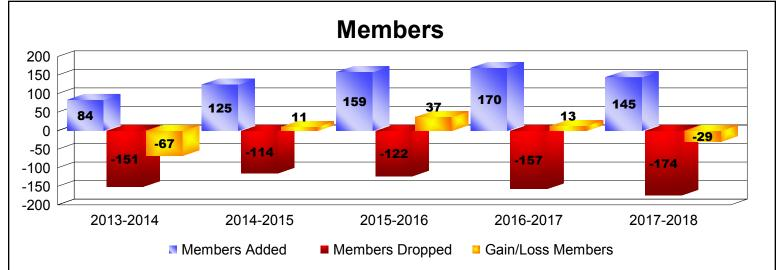
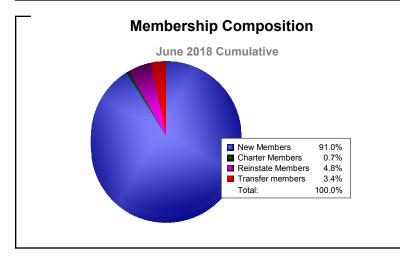
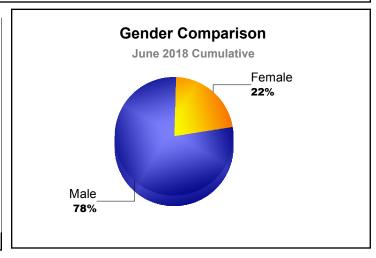
District 11 D2 As of June 2018 Cumulative

Year	New Clubs	Dropped Clubs	Gain/ Loss Clubs	New Members	Charter Members	Reinstate Members	Transfer Members	Total Member Added	Total Members Dropped	Gain/ Loss Members
2013-2014	0	-1	-1	75	0	4	5	84	-151	-67
2014-2015	0	-1	-1	105	1	5	14	125	-114	11
2015-2016	2	0	2	111	41	2	5	159	-122	37
2016-2017	0	0	0	155	0	8	7	170	-157	13
2017-2018	0	-2	-2	132	1	7	5	145	-174	-29
Average	0	-1	0	116	9	5	7	137	-144	-7









MBR0065 Page 1 of 1 8/27/2018 9:21:03AM